# Mini-presentation on Turnover/Output for Water Transportation in Poland

24rd Voorburg Group Meeting Oslo, Norway September 14th to September 18th, 2009

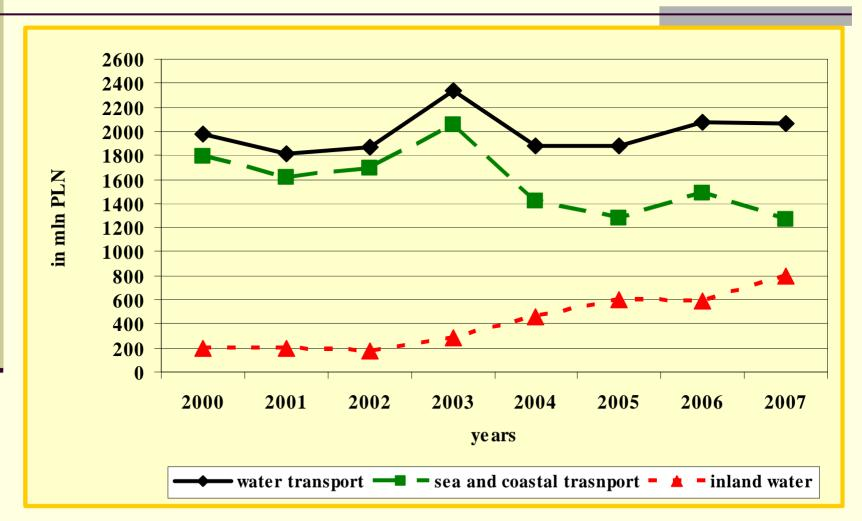


Central Statistical Office of Poland Trade and Services Division Agnieszka Matulska-Bachura

## **Overview**

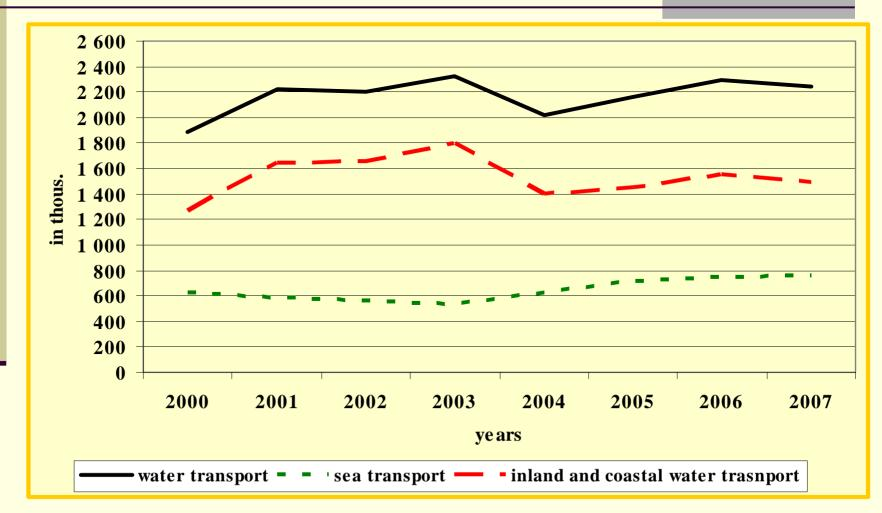
- > Water transport in Poland
- > Classification
- > Legal requirements concerning statistics on output of water transport
- > Surveys on output variables for water transport
- > Publications on water transport at the national level
- > Main challenges concerning the statistics on output of water transport

## Revenues in the water transport in Poland in mln PLN in years 2000-2007



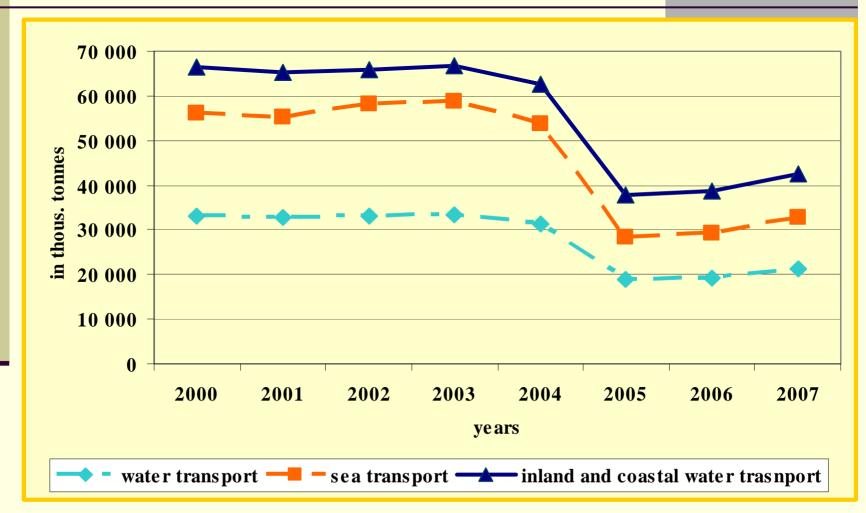


## Water passenger transport in years 2000-2007





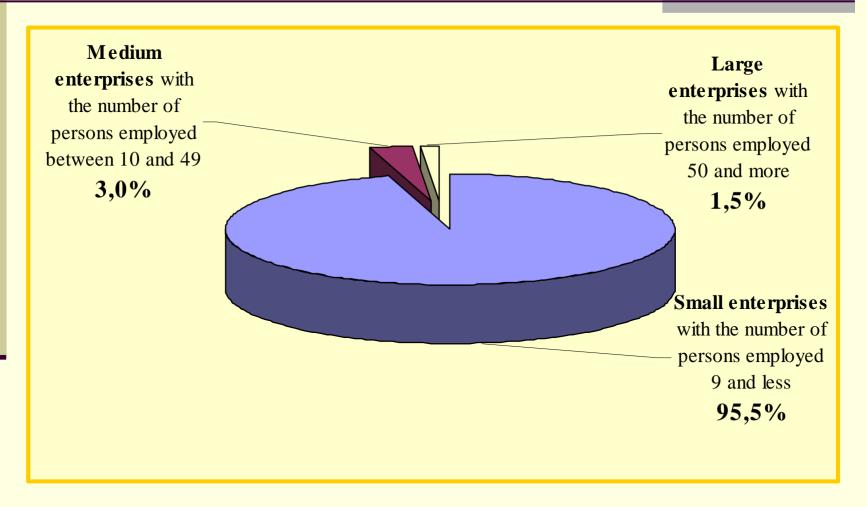
## Water freight transport in years 2000-2007





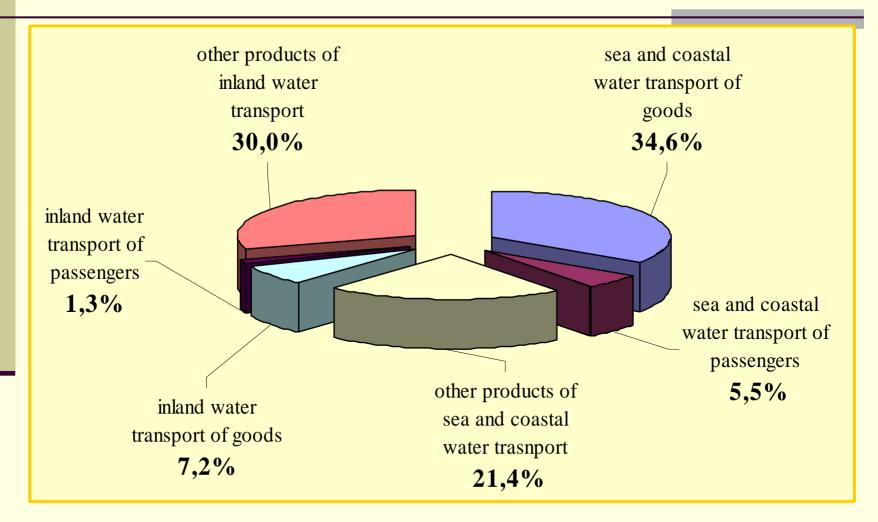
# Structure of water transport population by size classes in the Register of National Economy's Entities

– 994 entities at the ned of 2008





## Structure of revenues in the water transport by type of product in 2007



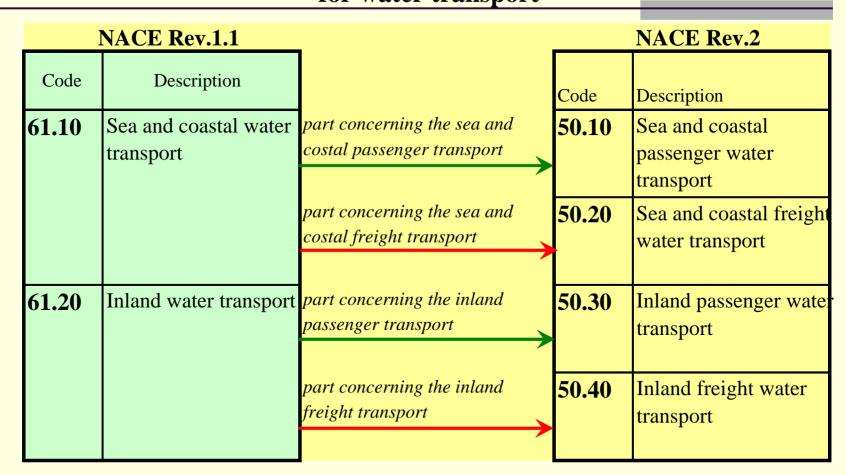


## Water transport in the industry classification

	PKD2004		NACE Rev.1.1	Reference to
Code	Description	Code	Description	ISIC Rev. 3.1
61	Water transport	61	Water transport	
61.1	Sea and coastal water transport	61.1	Sea and coastal water transport	611
61.10	Sea and coastal water transport	61.10	Sea and coastal water transport	6110
61.10A	Sea water transport			
61.10B	Coastal water transport			
61.2	Inland water transport	61.2	Inland water transport	612
61.20	Inland water transport	61.20	Inland water transport	6120
61.20Z	Inland water transport			



Correspondence between NACE Rev.1.1 and NACE Rev.2 for water transport



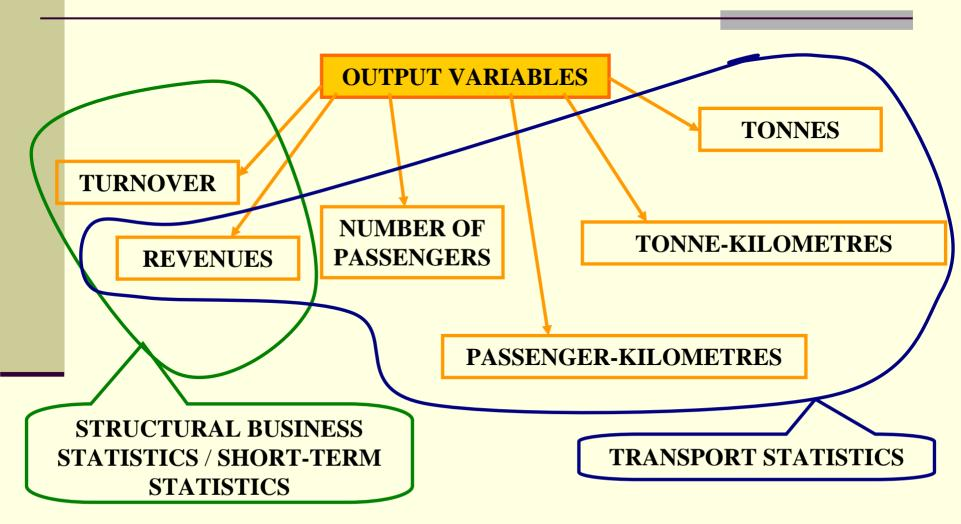
## Legal requirements concerning statistics on output of water transport

Within the European Statistical System Poland is obliged to provide Eurostat with data on transport activity in alignment with the following regulations:

- ➤ Regulation (EC, EURATOM) No 58/97 of the Council of 20 December 1996 concerning structural business statistics and Regulation (EC) No 295/2008 of the European Parliament and of the Council of 11 march 2008 concerning structural business statistics
- ➤ Regulation (EC) No 1158/2005 of the European Parliament and of the Council of 7 July 2005 amending the Council Regulation (EC) No 1165/98 of 19 May 1998 concerning short-term statistics
- ➤ Regulation (EC) no 1365/2006 of the European Parliament and of the Council of 6 September 2006 on statistics of goods transport by inland waterways and repealing council directive 80/1119/EEC
- Council Decision of 8 December 1995 on statistical returns in respect of carriage of goods and passengers by sea



## Surveys on output variables for water transport





## Surveys on output variables for water transport

# Structural Business Statistics Annual information on turnover/revenues

Annual survey of enterprises (SP)

#### Census

**Objective scope**: all enterprises classified according to the NACE Rev.1.1 to the sections from B to O (with some exceptions) with the number of persons employed 10 and more.

**Subjective scope:** information included in financial reports: balance sheet and the profits and losses account. However, there are also collected additional information, for example number of persons employed, type of bookkeeping system etc.

Survey of small enterprises (**SP-3**)

**Representative survey** – approx. 3% sample

**Objective scope**: enterprises classified according to the NACE Rev.1.1 to the sections from A to O (with some exceptions) with the number of persons employed 9 and less.

**Subjective scope:** some financial information included in financial reports: number of persons employed, etc.



## Surveys on output variables for water transport

# Questionnaire SP Annual survey on enterprises Information on turnover/ revenues - Part II Section 2 Profits and losses account

	Specification					
	0					
A Net re	evenues from sale and equal	01				
of which	Net revenues from sale of products	02				
wnich	in that export sale	03				
	Change in the stock of products	04				
	Costs of products manufactured for own needs	05				
	Net revenues from sale of goods and materials					
	in that export sale	07				
B Costs	of operating activity	08				
of	Depreciation	09				
which	Use of materials and energy	10				
	in that energy	11				
	External services					
	in that energy					
	External services	14				
	in that excise	15				

	Specification	Amount in thous. PLN	
	0		1
B Costs	of operating activity continous.	16	
of which	Remuneration	17	
WIIICII	in that on the basis of contract	18	
	Compulsory social securities and other	19	
	in that charges for compulsory social securities	20	
	in that expenditures on trainings of employees	21	
	Other kinds of expenditures	22	
	within that business travels		
	Value of sold goods and materials	24	
C1 Pro	ofits from operating activity	25	
C2 Lo	sses from operating activity	26	
D Otl	her operating revenues	27	
of which	Profits from selling non-financial fixed assets		
	Subsidies	29	

## Surveys on output variables for water transport

## Questionnaire SP-3 Survey of small enterprises Section 4 Revenues and costs from total activity of questionnaire in full PLN

A. Revenues from total activity	1	
B. Costs of total activity	2	

## Surveys on output variables for water transport

# Short-term statistics Short-term information on turnover/revenues

Monthly report on transport, warehouse and telecommunication activities (**DG-1t**)

**Representative survey:** all enterprises with the number of persons emolyed 50 and more and the 10% sample of enerprises with the number of persons employed between 10 and 49

**Objective scope:** all enterprises classified according to the NACE Rev.1.1 to the section I Transport, warehouse and telecommunication with the number of persons employed 10 and more

**Subjective scope:** basic information on the economic activity such as the revenues, costs, number of persons employed etc.



## Surveys on output variables for water transport

# Questionnaire DG-1t Monthly report on transport, warehouse and telecommunication activities Section 1 Basic information on the economic activity

Specification	In responding month	From the beginning of year	
0		1	2
Net revenues from sale of products in thous. PLN	01		
in that from the construction activities made on your own within the territory of country (without the subcontreating)	02		
in that construction activities as a investements	03		
Value of manufactured products non-counted into the sale	04		
Net revenues from sale of goods and materials in thous. PLN	05		
Excise tax from goods from in-house production (producer) in thous. PLN	15		
Subsidies in thous. PLN	16		



## Surveys on output variables for water transport

# Transport statistics Information on revenues as well as non-financial variables

Report on transport and telecommunication services (**T-02**)

#### Census (annual)

Objective scope: all enterprises classified to the transport and telecommunication activities with the number of persons employed 10 and more

**Subjective scope:** information on total revenues from sale of products (in mln PLN) in inland, sea and coastal transport with the breakdown into the passenger transport, freight transport, cargo handling, storage and warehousing and other services

Report on transport by sea and coastal transport fleet (T-08)

#### Census (annual)

**Objective scope:** all shipowners or operators of sea and coastal transport

Subjective scope: information collected within that form concern: number of transported goods in tones and tonne-kilometres with breakdown into the types of transport (regular, irregular), range (Baltic, European and ocean routes), cargo relations (in connection to Polish ports, between foreign ports), group of cargo (bulk liquid, bulk dry etc.) and the number of transported passenger (national, international)

Report on the fleet and freight in inland water transport (T-11/k)

#### **Census (quarterly)**

**Objective scope:** all enetrprises classified into the inland water transport

**Subjective scope:** information on fleet as well as transport of goods and passengers are collected: amount, distance and groups of transported goods and the number of passengers/passenger-kilometres with the breakdown into the national and international activity

## Surveys on output variables for water transport

#### Questionnaire T-02 Report on transport and telecommunication services

Section 2 Revenues from sale of goods and services in sea, inland and coastal water transport

and commercial seaports

		7	
Specification		Total	in that export
Specification	in thous. PLN		
0		1	2
Total	1		
Transport of goods	2		
Transport of passengers	3		
Cargo handling	4		
Storage and warehousing	5		
Services of ships	6		
Other services	7		



## Surveys on output variables for water transport

### Questionnaire T-08 Report on transport by sea and coastal transport fleet

Section 1. Transport of goods by type of fleet and transport range

	Specification	In tonnes	In tonne-miles	
	0	1	2	
Total		01		
in that	ships sailing under foreign flag	02		
in that	foreign ships	03		
Linear shi	pping	04		
	ocean	05		
Donas	European	06		
Range	Baltic	07		
	in that ferries	08		
Tramping	Tramping in that tankers			
in that tan				
	ocean	11		
Range	European	12		
	Baltic	13		



## Surveys on output variables for water transport

### Questionnaire T-08 Report on transport by sea and coastal transport fleet

Section 2 Transport of goods by cargo relations

			In	tonnes	
	Specification		Total	in that in large containers (20" and more)	Number of containers with goods in TEU
	0		1	2	3
Total	Total				
In relations	In relations to Polish ports				
export from	export from Polish ports				
import to Po	import to Polish ports				
Between	foreign	5			
ports	Polish	6			containers with goods in TEU

## Surveys on output variables for water transport

### Questionnaire T-08 Report on transport by sea and coastal transport fleet

Section 3 Transport of goods by group of cargo

Groups of cargo		In tonnes
0		1
Total	01	
Bulk liquid	02	
in that petroleum and petroleum products	03	
Bulk dry	04	
ores	05	
hard coal and coke	06	
cereals	07	
other agriculture products	08	
other bulk	09	
Large containers (20" and more)	10	
in that roll-on self propeled	11	
Other general cargo	01	
in that wood	02	



## Surveys on output variables for water transport

### Questionnaire T-08 Report on transport by sea and coastal transport fleet

Section 3 Transport of goods by group of cargo

Groups of cargo		In tonnes
0		1
Total	01	
Bulk liquid	02	
in that petroleum and petroleum products	03	
Bulk dry	04	
ores	05	
hard coal and coke	06	
cereals	07	
other agriculture products	08	
other bulk	09	
Large containers (20" and more)	10	
in that roll-on self propeled	11	
Other general cargo	01	
in that wood	02	



## Surveys on output variables for water transport

### Questionnaire T-08 Report on transport by sea and coastal transport fleet

Section 4. Transport of goods of foreign trade and transit goods

				nnes <sup>a)</sup>	Name to a second
	Specification			in that in large containers (20" and more)	Number of containers with goods in TEU
	0		1	2	3
Transport of good	Transport of goods of foreign trade 1				
in that goods in c	wn management	2			
in relation to	export of exported goods	3			
Polish ports	import of imported goods	4			
1	foreign	5			
between ports	between ports Polish				
Transport of transit goods		7			
in that between P	olsich ports	8			



## Surveys on output variables for water transport

### Questionnaire T-08 Report on transport by sea and coastal transport fleet

Section 5. Transport of passengers

Specification		In internatio	nal transport	Between Polish ports		
		Number of passengers	In passenger- miles	Number of passengers	In passenger- miles	
0		1	2	3	4	
Total	1					
in that ferries	2					
Drivers of lorries transported by ferries 3						

## Surveys on output variables for water transport

## Questionnaire T-08 Report on transport by sea and coastal transport fleet

Section 5. Transport of passengers

	In internatio	nal transport	Between Polish ports		
Specification	Number of passengers	In passenger- miles	Number of passengers	In passenger- miles	
0	1	2	3	4	
Total	1				
in that ferries	2				
Drivers of lorries transported by ferries	3				

## Surveys on output variables for water transport

## Questionnaire T-11/k Report on the fleet and freight in inland water transport

Section 2 Transport of goods

No. of	Place of loading	C o d e	Place of unloadin	C o d e		C o d e	Info	ormation (	on contain	ers	Distance Mass in			in km	
cruise S Name of place and voivodship of national port or name of place and country (code) of foreign port		Group of goods (name)  Numb er Size		ded	unloaded		tonnes	Total	in that within Polish waterways						
					Size	Numb er	Size		Total	Togeth er	in that in sea waterways				
1	2	2 3			4		5	6	7	8	9	10	11	12	

## Surveys on output variables for water transport

## Questionnaire T-11/k Report on the fleet and freight in inland water transport

Section 4 Transport of passengers

Specification		Number of passengers	In passenger-miles		
0		1	2		
Total	1				
in that in international transport	2				

## Publications on water transport at the national level:

- ➤ Concise Statistical Yearbook of Poland (yearly) – part "Transport and communications"
- > Statistical Yearbook of the Republic of Poland (yearly) part "Transport and communications"
- ➤ Statistical Yearbook of Maritime Economy 2007 (yearly)
- ➤ Transport activity results in 2007 (yearly)
- **≻Statistical Bulletin** (monthly)

## Main challenges concerning the statistics on output of water transport:

- > Searching for the source of short-term data on turnover for small enterprises with the number of persons employed 9 and less
- Analyzing administration data on the account of their usage in order to decrease the response burden
- Detailed comparisons turnover data compiled on the basis of statistical surveys and VAT register (at the unit level)
- Linking data on turnover data at the industry level with data on non-financial output data in order to obtain data on turnover data by product